



**2022 School Facilities Inventory Report** 

COLCHESTER SD | UNION MEMORIAL SCHOOL | 253 MAIN ST, COLCHESTER 5446 -Facility Name:

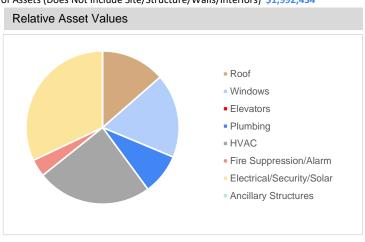
Elementary (PreK thru 4) - Main Building

March 29, 2022





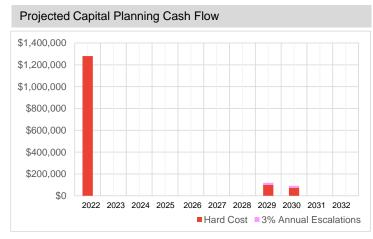
-73.16031106168187

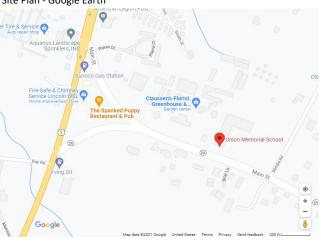


Value of Assets/GSF \$81.17



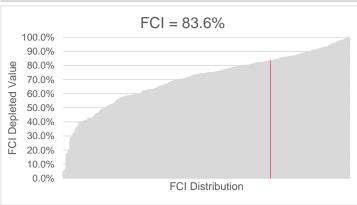
Site Plan - Google Earth





Location Plan - Google Maps

## Facility Condition Index (FCI) Compared to Portfolio



(See Last Page for Explanation of Terms)

Page 1 of 5 v2022-03-29



# BUREAU

#### AGENCY OF EDUCATION

#### **2022 School Facilities Inventory Report**

Facility Name: COLCHESTER SD | UNION MEMORIAL SCHOOL | 253 MAIN ST, COLCHESTER 5446 -

Elementary (PreK thru 4) - Main Building

**Respondent Information** 

Date/Time Completed 2021-12-09 - 12:27 PM

Respondent Name George Trieb

Respondent Title Business and Operations Manager Respondent Email george.trieb@colchestersd.org

Respondent Phone Number (802) 264-5979

**Facility Information** 

School Type Elementary (PreK thru 4)

**Building Identification Main Building** 

Stories

Building Area 24546 (Gross Square Footage - GSF)

Year Constructed 1956
Year of Last Major Renovation 2000
FCI (Depleted Value) 83.5%

**Environmental & Safety Issues** 

Hazardous Materials Yes

Hazardous (HZD) Materials include Asbestos containing materials (ACM)

HZD Issues are Minor

HZD Issues include Asbestos in the glue securing the tiles to the floor

Indoor Air Quality (IAQ) Issues No

IAQ Issues include -

IAQ Issues are -

IAQ Issues include -

Fire or Life/Safety (FL/S) Issues No

FL/S Issues are -

Other Risk Factors No

Other Risk Factors include

Other Risk Factors are -

Handicap Accessibility (ADA) Issues

Handicap Accessibility (ADA) Issues No

ADA Issues are N/A

ADA Issues include N/A

**Utilities - Adequacy** 

IT / Internet Service Adequate

Building Wi-Fi Coverage Adequate

Cellular Reception Adequate

Water Service Pressure Adequate

Natural Gas/Propane Pressure Adequate

Electrical Capacity Adequate

v2022-03-29 Page 2 of 5



# AGENCY OF EDUCATION



### **2022** School Facilities Inventory Report

Facility Name:	<b>COLCHESTER SD</b>	UNIC	N MEN	ORIAL SCH	OOL	253	MAIN S	T, COL	.CHI	ESTER 5446 -	
	<b>Elementary (Prek</b>	(thru	4) - Mai	in Building							
Building Envelope - Roof			.,								
	Single-Ply EPDM/TPO/P\	/C Mamh	rano								
Covers		EUL	C-RUL	Cost /	<sup>/</sup> Unit		Quantity	Units		Total Value	
Installed in		20	-46	\$11.00 /		for	24,546		=	\$270,006	٨
Roof 2 is		20	-40	\$11.00 /	JI	101	24,340	JI		\$270,000	<u> </u>
Covers		EUL	C-RUL	Cost /	<sup>/</sup> Unit		Quantity	Units		Total Value	
Installed in		-	N/A	- /	-	for	Quarterly	- Offics	=	\$0	
Roof 3 is			IN/ A	- /		101				ÇÜ	
Covers		EUL	C-RUL	Cost /	<sup>/</sup> Unit		Quantity	Units		Total Value	
Installed in		-	N/A	- /	-	for	- Quarterly	-	=	\$0	
Roof 4 is			TN/ PN			101				Ţ0	
Covers		EUL	C-RUL	Cost /	<sup>/</sup> Unit		Quantity	Units		Total Value	
Installed in		-	N/A	- /		for	Quarterly	- Offics	=	\$0	
Building Envelope - Windows			14/74	/		101				Ţ0	
Primary Window System	Window Metal-Frame										
% of Windows That are this Type		EUL	C-RUL	Cost /	<sup>/</sup> Unit		Quantity	Units		Total Value	
Installed in		30	-36	\$60.00 /		for	5,891		=	\$353,462	$\Lambda$
Secondary Window System				Ψοσ.σο γ	<u> </u>		3,031	-	1	<del>\$555,102</del>	<u> </u>
% of Windows That are this Type		EUL	C-RUL	Cost /	<sup>/</sup> Unit		Quantity	Units		Total Value	
Installed in		_	N/A	- /		for	_	_	=	\$0	
Services - Elevators			14/74			101				Ŷ <sup>o</sup>	
Primary Conveyance/Elevators	None										
Quantity of Stops		EUL	C-RUL	Cost /	<sup>/</sup> Unit		Quantity	Units		Total Value	
Installed in		_	N/A	- /		for		) -	=	\$0	
Secondary Conveyance/Elevators			14/74			101				ŶŮ.	
Quantity of Stops		EUL	C-RUL	Cost /	<sup>/</sup> Unit		Quantity	Units		Total Value	
Installed in		-	N/A	- /		for		) -	=	\$0	
Services - Plumbing			14/74			101		<u></u>		ŢO.	
Primary Plumbing System	Supply & Sanitary, Low D	Density (I	ncludes Fi	xtures)							
Area of building served		EUL	C-RUL	Cost /	<sup>/</sup> Unit		Quantity	Units		Total Value	
Installed in		40	-26	\$7.00 /		for	24,546		=	\$171,822	$\wedge$
Secondary Plumbing System				ψ7.00 γ		1.0.	2 1,0 10			ψ17 1/02 <b>2</b>	<u> </u>
Area of building served		EUL	C-RUL	Cost /	<sup>/</sup> Unit		Quantity	Units		Total Value	
Installed in		_	N/A	- /		for	_	_	=	\$0	
Services - Cooling - Central System			14//			1.0.				Ţ-	
Primary Central Cooling System	None										
Area of building served		EUL	C-RUL	Cost /	<sup>/</sup> Unit		Quantity	Units		Total Value	
Installed in	_	-	N/A	- /	-	for	-	-	=	\$0	
Secondary Plumbing System	-	I.		·		1			-		
Area of building served		EUL	C-RUL	Cost /	<sup>/</sup> Unit		Quantity	Units		Total Value	
Installed in		_	N/A	- /		for	_	_	=	\$0	
Services - Heating - Central System		·		,							
Primary Heating System	Boiler(s)/System - Gas										
Area of building served		EUL	C-RUL	Cost /	<sup>/</sup> Unit		Quantity	Units		Total Value	
Installed in		30	-1	\$62.00 /	MBH	for		MBH	=	\$43,481	$\Lambda$
Secondary Heating System		1								. , -	
Area of building served	0%	EUL	C-RUL	Cost /	Unit_		Quantity	Units		Total Value	
Installed in		_	N/A	- /		for	_	_	=	\$0	

v2022-03-29 Page 3 of 5



# AGENCY OF EDUCATION



#### **2022 School Facilities Inventory Report**

2022 School Facilities	s inventory kepor	<u> </u>								
Facility Name:	COLCHESTER SD	UNIC	N MEN	<b>JORIAL SCHOO</b>	L   253	MAIN S	T, COL	CHI	ESTER 5446 -	
	Elementary (Prek									
Services - HVAC Distribution	, ,		,	<u> </u>						
Primary HVAC Distribution System	Piped System to Unit Ver	ntilators	/Fan Coils,	2-Pipe System						
Area of building served		EUL	C-RUL	Cost / Un	nit	Quantity	Units		Total Value	
Installed in	1956	30	-36	\$10.00 / GS	F for	24,546	GSF	=	\$245,460	$\triangle$
Secondary HVAC Distribution System	-	!			-					
Area of building served		EUL	C-RUL	Cost / Un	nit	Quantity	Units		Total Value	
Installed in		_	N/A	- / -	for	_	_	=	\$0	
Services - Package Systems				,	1,4,				7.0	
Primary HVAC Package Unit & Splits	Split Systems									
Area of building served		EUL	C-RUL	Cost / Un	nit	Quantity	Units		Total Value	
Installed in	1956	15	-51	\$2,000.00 / TO	N for	98	TON	=	\$196,368	$\wedge$
Secondary HVAC Package Unit & Splits	-					l				
Area of building served		EUL	C-RUL	Cost / Un	nit	Quantity	Units		Total Value	
Installed in	-	_	N/A	- / -	for	_	-	=	\$0	
Services - Fire Suppression				,						
Primary Fire Suppression System	None									
Area of building served		EUL	C-RUL	Cost / Un	nit	Quantity	Units		Total Value	
Installed in		_	N/A	- / -	for	_	_	=	\$0	
Secondary Fire Suppression System			,	,				1	, ,	
		51.11	6.814	0 . / !!					IV. I	
Area of building served		EUL	C-RUL	Cost / Un		Quantity	Units		Total Value	
Installed in	-	-	N/A	- / -	for	-	-	=	\$0	
Services - Fire Alarm System										
Primary Fire Suppression System				2						
Area of building served		EUL	C-RUL	Cost / Un		Quantity	Units		Total Value	
Installed in		20	9	\$3.00 / SF	for	24,546	SF	=	\$73,638	
Secondary Fire Suppression System										
Area of building served		EUL	C-RUL	Cost / Un		Quantity	Units		Total Value	
Installed in	-	-	N/A	- / -	for	-	-	=	\$0	
Services - Security Systems										
Primary Security & Low Volt System										
Area of building served		EUL	C-RUL	Cost / Un		Quantity	Units		Total Value	
Installed in		15	8	\$4.00 / GS	F for	24,546	GSF	=	\$98,184	
Secondary Security & Low Volt System										
Area of building served		EUL	C-RUL	Cost / Un		Quantity	Units		Total Value	
Installed in		-	N/A	- / -	for	-	-	=	\$0	
Services - Electrical Distribution/Infrastructure						_				
Electrical Distribution/Infrastructure										
Area of building served		EUL	C-RUL	Cost / Un		Quantity			Total Value	
Installed in	2000	40	18	\$22.00 / GS	F for	24,546	GSF	=	\$540,012	
Services - Solar Power (PV)										
Solar (Electric Generation) Provided										
Owned/Maintained by School		51.11		Value of Solar PV Par					IV. I	
Quantity of Panels		EUL	C-RUL	Cost / Un		Quantity	Units		Total Value	
Installed in	-	_	N/A	-/-	for	-	-	=	\$0	
Ancillary Structures	Mana									
Ancillary Structures		5111	6.814	0 . /					<b>-</b>	
Total SF of Ancillary Structures		EUL	C-RUL	Cost / Un		Quantity	Units		Total Value	
Installed in		-	N/A	- / -	for	-	-	=	\$0	
Secondary Ancillary Structures										
Total SF of Secondary Ancillary Structures	0	EUL	C-RUL	Cost / Un		Quantity	Units		Total Value	
Installed in		-	N/A	-/-	for	-	-	=	\$0	
Additional Comments										

**Additional Comments** 

v2022-03-29 Page 4 of 5





#### **2022 School Facilities Inventory Report**

Facility Name: COLCHESTER SD | UNION MEMORIAL SCHOOL | 253 MAIN ST, COLCHESTER 5446 -

Elementary (PreK thru 4) - Main Building

# **Explanation of Terms**

Projected Capital Planning Cash Flow	The estimated replacement costs of systems as they expire annually.
Facility Condition Index (FCI)	The cost -weighted depleted value of the building compared to the total value of all its systems; overall percent of building useful life consumed by years in service.
Total Value of Assets	The total estimated replacement cost of all the assets listed in the form.
Value of Assets per GSF	The Total Value of all Assets in the form divide by the Gross Square Footage (GSF) of the building.
Facility Condition Index (FCI) Compared to Portfolio	The Facility Condition Index (FCI) of the building overlayed on the chart of FCI's for all buildings in the portfolio. Indicated by a red line in the chart.
Calculated Remaining Useful Life( C-RUL)	The current number of remaining years a system may be expected to perform in designed service.
Expected Useful Life (EUL)	The total number of years a system can be expected to perform in designed service when new.
Gross Square Footage (GSF)	The total square footage contained within the building for all floors/levels.
Cost per Unit	The estimated base cost for a single unit of a system. When multiplied by Quantity results in the total system cost.
Quantity	The amount of a system present in a building. When multiplied by the Cost per Unit results in the total system cost.
Units	The expressed unit of measure for a given system (GSF, EACH, TON, etc).
Ancillary Structures	Buildings on site that are typically known as portables, relocatables or temporary buildings.

v2022-03-29 Page 5 of 5